BROUGHT TO YOU BY PRO GEAR & TRANSMISSION.

FOR PARTS OR SERVICE CALL:

877-776-4600 407-872-1901
























906 W. GORE ST. ORLANDO, FL 32805 PARTS@EPROGEAR.COM



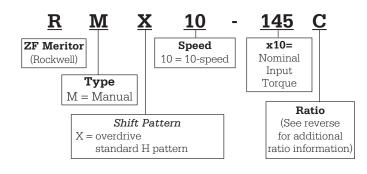
10-Speed Transmissions

C Ratio Overdrive

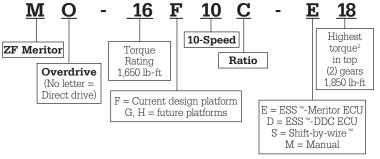
This document includes information on the following ZF Meritor transmission models:



Model Numbers and Designations



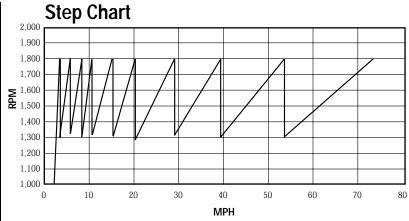
New Model Nomenclature



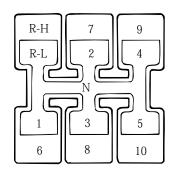
Features	Benefits
Full line of torque ratings ranging from 1,150 to 1,650 lb-ft	Optimum match with today's high torque low cruise RPM engines
High overall ratio of 17.53:1 in forward, and 19.23 in reverse	Ideal for heavy-haul and double- or triple-trailer operations
Deep 12.72 first gear with close 37%-38% ratio steps	Excellent startability, even in construction and on-/off-highway applications
Lighter installed weight	Potential overall weight savings
Available with optional Shift-n-Cruise® shift knob with integrated cruise controls	Makes using cruise control functions easier for drivers
Some models available with optional Engine Synchro Shift™ and SureShift™ advanced shift systems	Advanced shift systems automatically synchronize engine RPM to road speed to ease shifting effort
Available with optional Electric-over-Air range shift system	Eliminates the pneumatic slave valve for faster range shifts and increased reliability

Specifications: 10-Speed C Ratio Overdrive Transmissions

Ratios and Steps				
Gear	Ratio	% Step		
1	12.72	38		
2	9.23	37		
3	6.75	37 37		
4	4.92	37 38		
5	3.57	38		
6	2.58	38		
7	1.88	36 37		
8	1.37	37 37		
9	1.00	37 38		
10	0.73	30		
Overall-Fwd.	17.53			
Overall-Rev.	19.49			
Low-Rev.	14.15			
High-Rev.	2.88			



Shift Pattern



Model	Weight*	Torque Rating	PTO Speed
	(lbs)	(lb-ft)	(% of engine speed)
RMX10-115C	605	1,150	98.2
RMX10-125C	605	1,250	98.2
RMX10-135C	605	1,350	98.2
RMX10-145C	605	1,450	98.2
RMX10-155C	608	1,550	98.2
RMX10-165C	608	1,650	98.2

^{*}Less bell housing, shift controls, output yoke and oil. Weights are approximate.

Power Take-Off (all models)

Right side – 6 bolt, 45 tooth 6/8 pitch Bottom – 8 bolt, 45 tooth 6/8 pitch

Available Options

- Forward shift bar housing
- Dip stick

- Integral oil pump*
- Neutral switch port
- Magnetic drain plug
- standard
- *Optional oil pump required on 1,550 and 1,650 lb-ft models.

SAE #1 Bell Housing Weight

Nodal Mount Aluminum - 36 lbs. Iron - 92 lbs. Non-nodal Mount Aluminum - 23 lbs. Iron - 76 lbs.

SAE #2 Bell Housing Weight

Non-nodal Mount Iron - 68 lbs.



The entire family of ZF Meritor transmissions is an integral member of **Drivetrain Plus**TM, the industry's most complete drivetrain. For more information, call **800-535-5560**.